

Measuring Trade in Services

Modes of supply

Contact: joscelyn.magdeleine@wto.org



The 1st Mode of Supply

Member A

Member B





Service supplier

Supply of a service from the territory of one Member into the territory of any other Member





The 2nd Mode of Supply

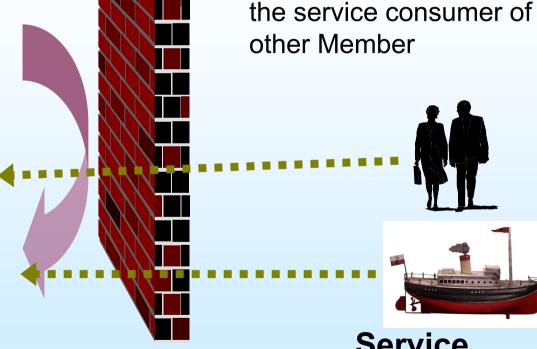
Member A



Member B

Supply of a service in the territory of one Member to the service consumer of any other Member

Service supplier



Service consumer



The 3rd Mode of Supply



Member B



Supply of a service by a service supplier of one Member, through commercial presence in the territory of any other Member

Service supplier

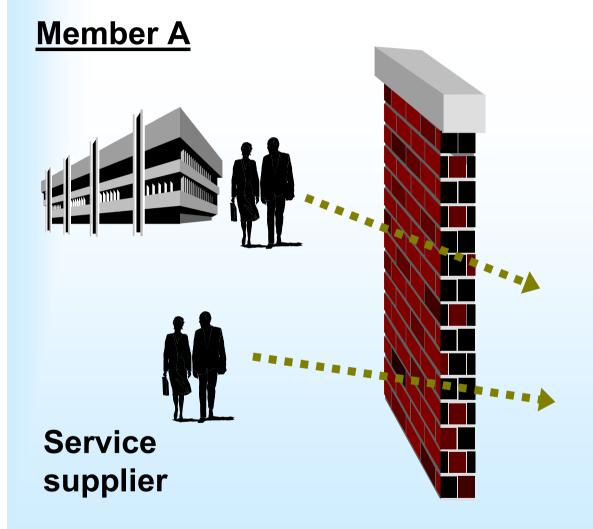


Service consumer





The 4th Mode of Supply



Member B

Supply of a service by a service supplier of a Member, through presence of natural persons of a Member in the territory of any other Member

Service consumer



The Presence/Movement of Natural Persons in GATS



Relevant framework

- GATS' main text: mode 4→ presence of natural persons
- GATS' Annex → movement of natural persons

Description of Mode 4 in main text and annex

Purpose of stay

Fulfilling <u>directly</u> a service contract, whether as a service supplier (**self-employed**) or as an **employee**

Indirectly: Presence *instrumental* to supply of service: through commercial presence or supply at a later stage

Duration of stay

Temporary: Measures regarding citizenship, migration, residence and permanent employment are not covered

MODE 4 Who is in and Who is out?

| Falling under Mode 4 | Not falling under Mode 4 |
|---|---|
| Supply of services (Definition of particular services?) | Employees in the "goods" sector |
| All skill levels | • (No skill level excluded) |
| Self-employed serv. supplier Employees of foreign service supplier: Sent abroad to supply service Working for foreign affiliate of service supplier Also: Services sellers, etc. | • Employees of host country firms |
| Temporary movement | Permanent migration |



Movement of persons

- Employment opportunities
- Income prospects
- Improved technology



© WTO/OMC

Terminology / Boundary



Labour mobility

(employment contract)

Relocation of workers to improve allocation of resources with impact on income distribution, e.g.

- Recruitment of nonresidents by resident company
- Intra-corporate transfer, etc.

Trade in services

(service contract)

Employees of foreign service providers

Self-employed

◆ Intra-corporate transfer

Sales persons



Mode 4 and "Temporary"

GATS does not define "temporary"

- In WTO Members' schedules of commitments
 Varies between about 3 months (service sellers)
 and 2 to 5 years (intra-corporate transferees)
- In international statistical standards (BPM6, SNA, migration, tourism)

One-year guideline

- → distinction between residents/non-residents
- Statistics on residents may also include Mode 4 service suppliers
 - + in GATS: nationality





Mode 4 categories in statistical framework?

Contractual service suppliers

- Self-employed (independent) service suppliers
- Employees of foreign service suppliers

Intra-corporate transferees and persons directly recruited by the foreign affiliate

Services sellers / Persons responsible for setting up commercial presence

Areas of uncertainty

- difference between employment and service contract
- what does constitute a service?
- many commitments currently focus on highly-skilled workers


Service provision or provision of laboury

Person works for a remuneration in cash or kind (employment relationship)



Compensation of employees (in primary income)

Person contracted to produce a given result



Service provision



Services transactions (in current account)



Self-employed service supplier... or employee?



Self-employed:

- Operates own enterprise
- Makes own decisions
- Owns or rent machinery or work equipment
- Pays own social security contribution
- Pays taxes on the provision of service
- Remuneration depends on the profits made

Who controls the work?

For which categories should we measure the value of services trade?



| Natural persons | Value of service trade flows | | |
|---|------------------------------|--|--|
| Contractual services suppliers | | | |
| -Self-employed | Yes | | |
| -Employees of foreign service suppliers | | | |
| Intra-corporate transferees and directly recruited by foreign affiliate | No | | |
| Services sellers - Persons responsible for setting up commercial presence | No | | |

For which categories should we measure the number of mode 4 persons?

| Natural persons | Number of persons |
|---|-------------------|
| Contractual services suppliers -Self-employed | |
| - Employees of foreign service suppliers | Yes |
| Intra-corporate transferees and directly recruited by foreign affiliate | Yes |
| Services sellers - Persons responsible for setting up commercial presence | Yes |

New Chapter in revised 2010 Manual



- More on services delivery compared to BOP services transactions
- Chapter on modes of supply/mode 4:
 - Scope of chapter
 - Defining modes of supply
 - Mode 4 and relevant information for measuring
 - Allocation by mode of supply for measuring value
 - Additional indicators for analysis, e.g. number of persons, FDI
- Finalization of draft: December 2009

More information:

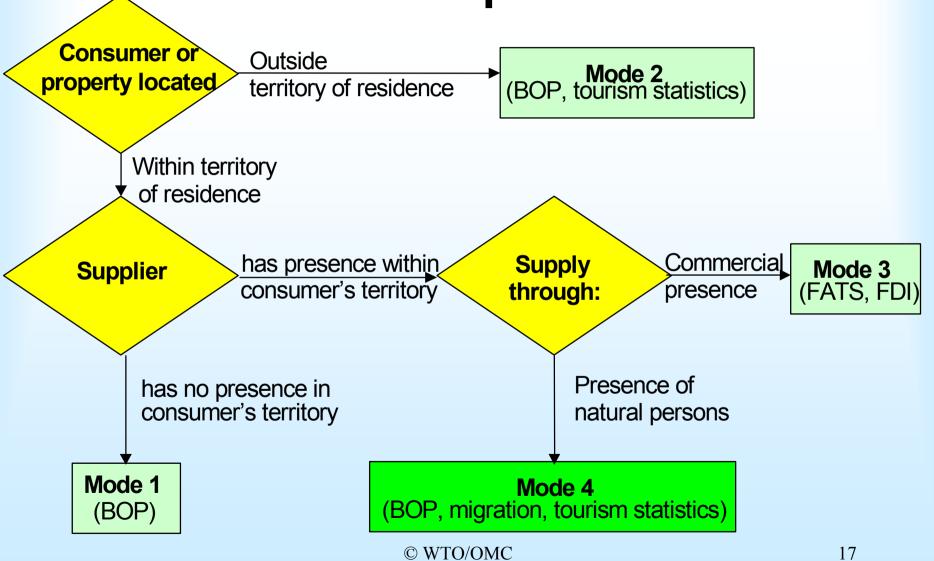
http://unstats.un.org/unsd/tradeserv/msitsintro.htm



Statistics

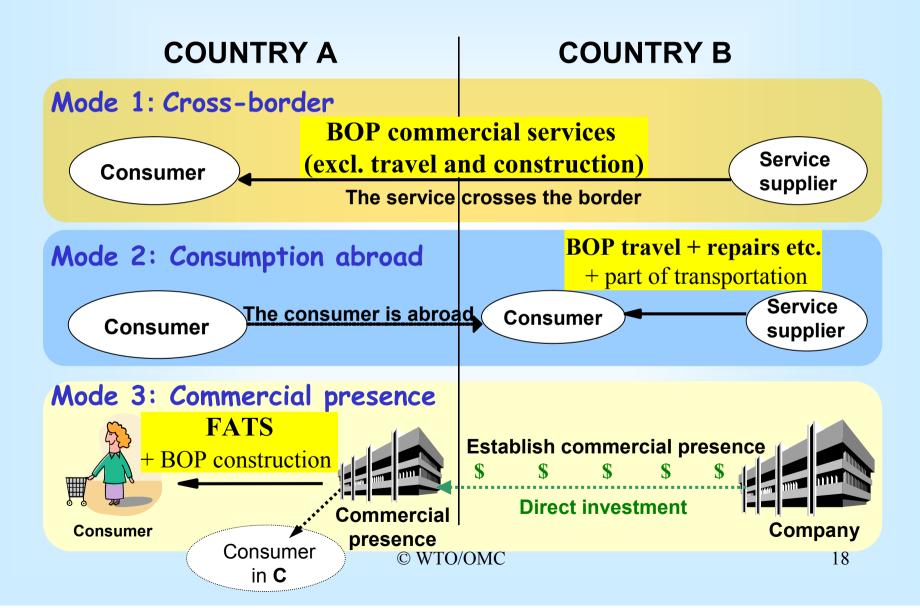
The four modes of supply: statistical simplified criteria





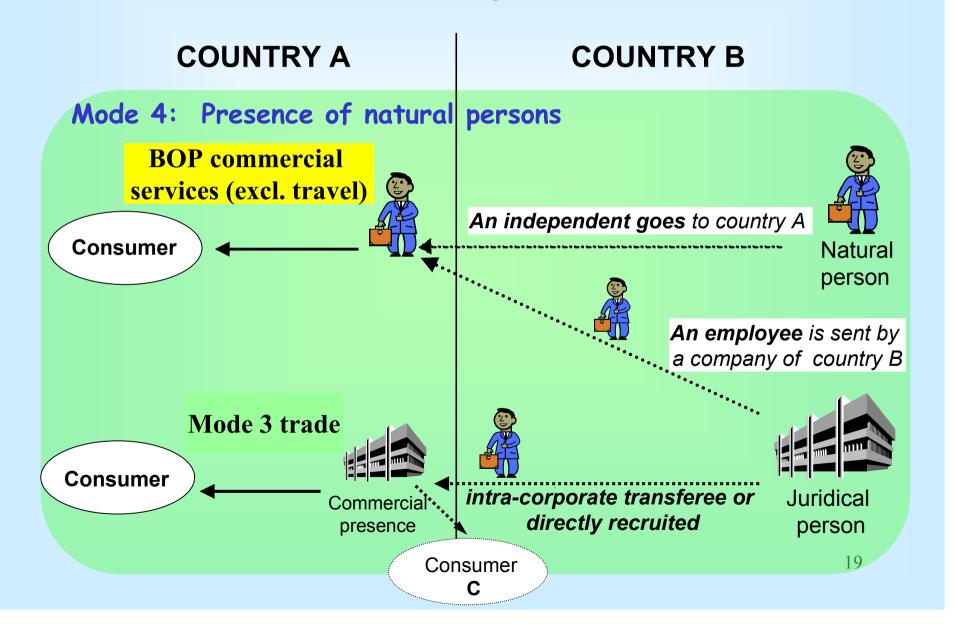
Value of trade by GATS Modes of Supply (1/2)





Value of trade by GATS Modes of Supply (2/2)





MODES





Intermodal linkages

Services may be delivered through

several modes of supply



Mode 1



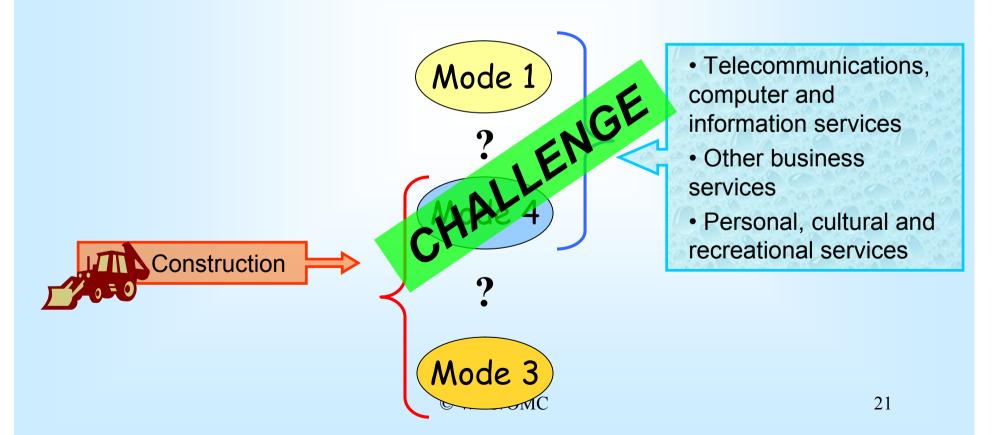


A single service transaction through different modes © WTO/OMC

Allocation of BOP/EBOPS Services Items to Modes of Supply

Simplified approach:

Services delivered through 2 modes of supply:



Simplified allocation of FATS and EBOPS data to modes of supply (1/2)

| | Modes of supply | | | | | | |
|--|---|---|---|---|---------|---------|---------|
| | 1 | 2 | 3 | 4 | 1 and 4 | 2 and 4 | 3 and 4 |
| Foreign Affiliates Statistics (by service product using | ng EBOPS; if not possible by service activity using ICFA) | | | | | | |
| Services sales/output (by type of service) | | | X | | | | |
| Balance of Payments (by service product using El | BOPS) | 1 | | • | | | |
| Manufacturing serv. on physical inputs owned by others | | X | | | | | |
| Maintenance and repair services n.i.e. | | X | | | | | |
| Transport | X | | | | | | |
| Passenger | X | | | | | | |
| Freight | X | | | | | | |
| Post and courier services | X | | | | | | |
| Other | | | | | | | |
| Serv. to domestic carriers in foreign ports (and vice-versa) | | X | | | | | |
| — Other | X | | | | | | |
| Travel | | X | | | | | |
| Goods | | | | | | | |
| Local transport services | | X | | | | | |
| Accommodation services | | X | | | | | |
| Food-serving services | | X | | | | | |
| Other services | | X | | | | | |
| Construction | | | | | | | X |
| Goods | | | | | | | |
| Services | | | | | | | X |
| Insurance and pension services | X | | | | | | |
| Financial services | X | | | | | | |
| Charges for the use of intellectual property * | X | | | | | | |

^{*} Certain degree of uncertainty regarding certain charges

Simplified allocation of FATS and EBOPS data to modes of supply (2/2)

| | Modes of supply | | | | | | |
|---|-----------------|---|---|---|---------|---------|---------|
| | 1 | 2 | 3 | 4 | 1 and 4 | 2 and 4 | 3 and 4 |
| Telecommunication, computer and information services | | | | | X | | |
| Telecommunication services | X | | | | | | |
| Computer services | | | | | X | | |
| Information services | X | | | | | | |
| Other business services | | | | | X | | |
| Research and development services | | | | | X | | |
| Professional and management consulting services | | | | | X | | |
| Technical, trade-related and other business services | | | | | | | |
| Architectural, engineering, scientific, other technical serv. | | | | | X | | |
| Waste treatment, de-pollution, agricultural, mining services | | | | | | | |
| Waste treatment and de-pollution | | | | | | X | |
| Services incidental to agriculture | | | | X | | | |
| Services incidental to mining | | | | X | | | |
| Operational leasing services | X | | | | | | |
| Trade-related services | X | | | | | | |
| Other business services, n.i.e. | | | | | X | | |
| Personal, cultural and recreational services | | | | | X | | |
| Government goods and services n.i.e. | | | | | | | |
| Government goods n.i.e., Credits and debits | | | | | | | |
| Government services n.i.e., Credits | | | | | | | |
| Government services n.i.e., Debits | | | | | | | |
| Commercial services purchased in host economies | | | | | | | |
| Government units in diplomatic and similar enclaves | | | | | X | | |
| Personnel from home economy and dependants | | X | | | | | |
| Other commercial services n.i.e purchased by government | | | | | X | | |
| Non-commercial services acquired by government | | | | | | | |
| Distribution (wholesale, retail trade) services | X | | | | | | |

Options to assess Modes of supply in surveys



1. Did the service delivery involve physical presence of service provider?

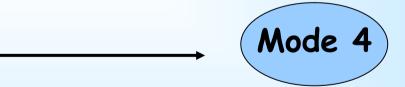
Yes? Then, how was most of the service value provided (time/resources)?

Mostly by fax, email, etc.

Natural person at the end (e.g. to supervise)

Mode 1

The person's knowledge was essential to deliver the service



- 2. Require in services surveys allocation by each GATS mode of supply
- 3. Require estimated share of services inputs for Mode 4 services trade

Provision of Services by GATS Modes of **Supply: 2005 Statistical Approximation**

| Mode of Supply | Estimated share |
|---------------------------------|---|
| 1 - cross-border supply | 25 - 30 % |
| 2 - consumption abroad | 10 – 15 % |
| 3 - commercial presence | 55 - 60 % |
| 4 – presence of natural persons | less than 5% (Approx. 150 billion USD) |

Mode 4, migration, tourism statistics (1/2)

| | | Length of stay of individuals | | | | |
|------------|--|-------------------------------|----------------|------------------------|--|--|
| | Purpose of trip or migration | Less than 3 months | 3 to 12 months | more than 12 months | | |
| Si | IRTS 2008 categories | | | | | |
| categories | Visitors | | | | | |
| 0. | Personal | | | | | |
| 8 | Holiday, leisure and recreation | | | | | |
| ıtı | Visiting friends and relatives | | | | | |
| CE | Education and training | | | | | |
| | Health and medical care | | | | | |
| 1 | Religion/pilgrimages | | | | | |
| Y | Shopping | | | | | |
| 3 6 | Transit entering eco./legal territory | | | | | |
| | Other | | | | | |
| | Business and professional | | | | | |
| RSIM Rev.1 | (no employer-employee relationship with entity established in compiling economy) | X | | х | | |
| X | Contractual service supply: | X | | X | | |
| | - self-employed | X | | X | | |
| | - employed | X | | X | | |
| | Intra-corporate transfer: | | | X | | |
| | - in services producing company | X | | | | |
| | - other | | | | | |
| | Serv. salespersons/commercial pres. negotiation | v | • | | | |
| | - serv. salespersons/ commercial pres. of | X | L | X | | |
| | serv. producing company negotiation | | | | | |
| | - commercial pres. of goods producing company negotiation | | | | | |
| | Other (incl. attending meetings, conferences, etc) | | | | | |

Categories of the UN Recommendations on Statistics of International Migration, revision 1:

Non-Migrant categories

Migrant categories

Mode 4, migration, tourism statistics (2/2)

| | | Length of stay of individuals | | | |
|------------|---|-------------------------------|-------------------|---------------------|--|
| | Purpose of trip or migration | Less than 3 months | 3 to 12 months | more than 12 months | |
| | Employment (migrant workers, employment-based settlement) | | | | |
| ries | Intra corporate transfer: - in services producing company - other | X | | X | |
| categories | Directly recruited by a foreign established: - services producing company - other | X | | X | |
| | International civil servants Other | | | | |
| 7.7 | Trainees | | | | |
| Rev.1 | Family reunification/formation | | | | |
| | Family based settlement; Ancestry based settlement Retiree settlement | | | | |
| X | Entrepreneurs and investors settlement a | X | | X | |
| RSIM | Humanitarian reasons (refugees, etc.) Border workers; Frequent border crossers; Nomads | | | | |
| K | Transit not entering economic/legal territory | | | | |
| ľ | Transit not entering economic/legal territory Diplomatic/consular personnel; Military personnel | | | | |

Categories of the UN Recommendations on Statistics of International Migration, revision 1:

Non-Migrant categories

Migrant categories

.... Other Indicators of Interest for Analysis



- Mode 3 and Foreign Direct Investment statistics (stocks and flows, important complement to FATS)
- Other FATS variables

 (number of service suppliers, employees, value of assets)
- Sectoral statistical frameworks: tourism, health
- Supplementary information from BPM6 linked to the movement of mode 4 persons
- Production, quantitative, employment indicators

Statistics

But remittances and compensation of employees are not measures of mode 4

Labour mobility

Trade in services

Value:

Compensation of employees

Workers remittances

BPM6: Personal transfers

Services categories

SNA, BPM, MSITS

Number of persons:

Non-migrants

International migrants, of which short-term

Visitors

RSIM Rev.1, IRTS 2008



REMEMBER

Modes of supply measurement

- Framework in revised Manual (Chapter 5)
- Value of trade:
 - BOP trade in services (except construction): essentially modes 1, 2 and 4 (only contractual service suppliers)
 - FATS: mode 3
 - BOP construction: modes 3 and 4
- Main difficulty: identifying modes of supply in BOP services transactions
- Other indicators for analysis, e.g.:
 - Number of persons for mode 4 for all categories (migration/tourism statistics);
 - FDI statistics for mode 3 (BOP statistics)